





800-452-5687

Stub Stewart State Park 30380 NW Hwy 47 Buxton, OR 97109









All information or fees subject to change without notice. This brochure is available in alternative formats upon request. Call 1-800-551-6949. Oregon Relay for the hearing impaired: dial 711.

Printed on recycled paper | 63400-8115 (5/21)



Trail Rules

- Horseback riders always have right of way.
- Hikers yield to horseback riders.
- Bicyclists yield to hikers and horseback riders.
- Announce your presence to other trail users before you pass them.

Pets

• Pets must be physically restrained at all times when not confined in a vehicle, cabin or tent, except in the park's pet exercise area. Please remove all pet waste.

Hiking

- Stay on designated trails. Taking shortcuts causes erosion and harms plants and wildlife.
- Leave only footprints. Pack it in, pack it out. Please do not carve or write on trees, rocks or structures.

Smoking

• Smoking in Stub Stewart State Park is allowed only in personal vehicles, RVs and campsites.





Reservations/cancellations:

Park: 503-324-0606















Horseback riding

hot showers for humans.

Explore miles of horse-friendly trails

horse campground. Corrals come in

four-stall and six-stall varieties, with

nearby manure bins for horses and

starting from the park's well-appointed

Choose the campsite that fits your style.

RV: All sites are at least 50' long with 30/50 amp and 110v electricity, and include sewer and water hookups. Tent campers are welcome at RV sites, but will be charged the RV site rate.

NON-HOOKUP: Traditional tent campsites with a fire ring and easy access to hot showers and flush toilets.

HORSE: Enjoy full-hookup sites for your RV (50' or longer, 30/50 amp and 110v electricity) and corrals for your horses. Access the park's equestrian trails straight out of camp. Note: you must have a pack animal to stay in the horse camp.

CABIN: Stub's heated cabins sleep up to five adults, and each has a picnic table and fire pit nearby.

HIKE-IN: Enjoy a primitive experience at Brooke Creek Camp, a 0.3-mile hike south from the Welcome Center. The camp features vault toilets and communal fire rings.

Disc golf


The park has three custom disc golf courses. The 3-hole practice course is perfect for beginners or younger kids. The 9-hole course is a step up in difficulty, but still fun for newer players. The 18-hole course will challenge intermediate and veteran players alike. Bring your own discs or purchase them at the Welcome Center.

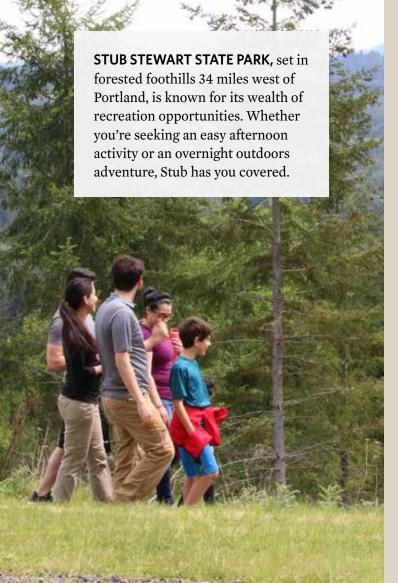
Hiking

Nearly 30 miles of trails wind through the park, including a 3½-mile segment of the 20½-mile paved Banks-Vernonia State Trail.

Mountain biking

The park boasts some of the best trail riding in the state parks system, with several miles of professionally-designed trails to excite riders of all abilities.





Stub Stewart State Park relies on countless volunteer hours to help create and maintain our trails









MULTI-USE TRAILS

Trail difficulty

Hiker, Bike and Equestrian Trail







Acces

Major trails in bold Miles				
•	Banks-Vernonia State Trail	20.5		
	Boomscooter Trail	1.1		
	Brooke Creek Trail	0.6		
	Bullbucker Trail	0.2		
	Hollie's Point of View	1.5		
	Hooktender Horseshoe	0.4		
	Interpretation Trail	0.1		
	Lasso Loop	0.4		
	Log Flume Trail	0.2		
	Peavey Hook Bridleway	0.6		
	Sidewinder Horseshoe	0.2		
	Swing Donkey Trail	0.6		
	Widowmaker Way	0.4		
\sim	Hares Canyon Trail	3.1		
\sim	Jackstrawed Tarry	0.6		
\sim	South Caddywhomper Way	0.8		
\sim	Unfit Settlement View	1.4		
		1.		

Hiker and bike Trail

Bumping Knots Loop

▼ Williams Creek Horseshoe



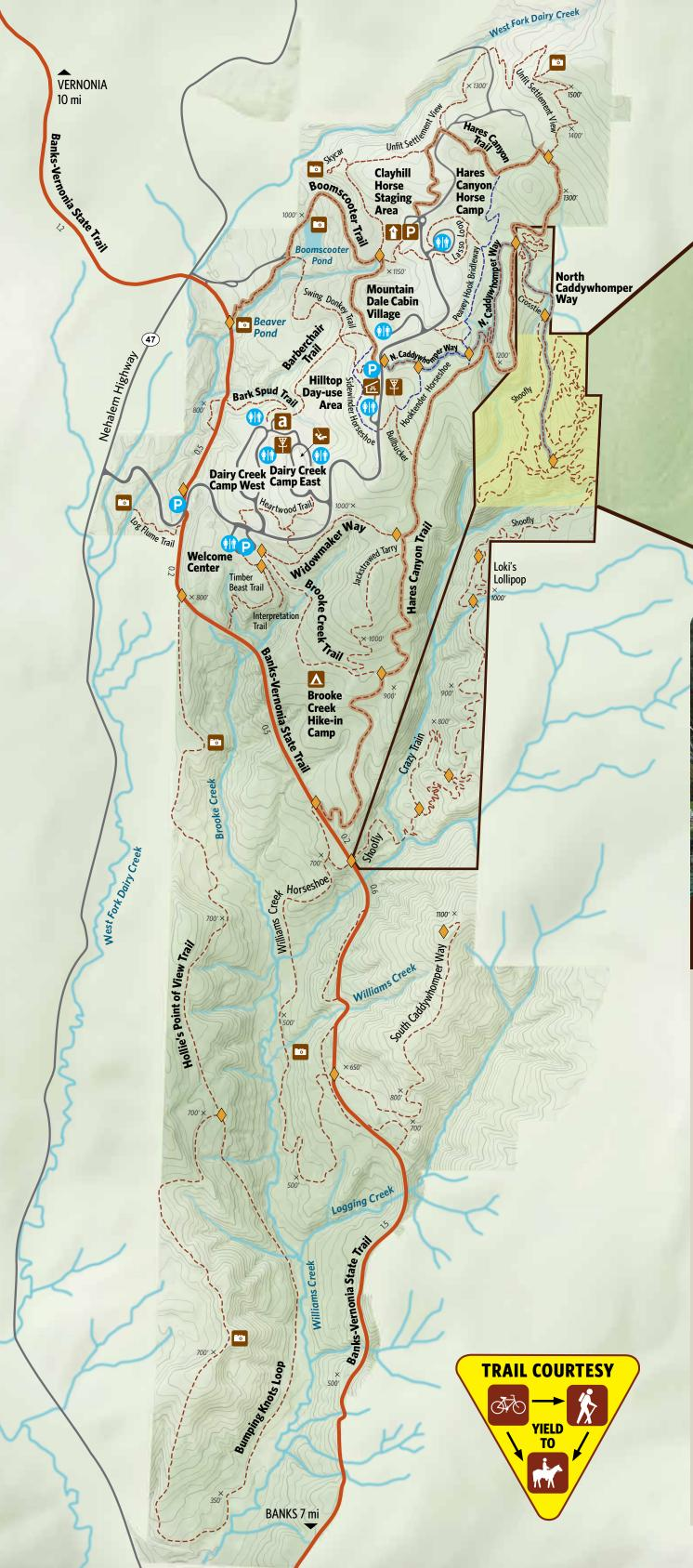
	Barberchair Trail	0.8
•	Bark Spud Trail	0.4
2	Heartwood Trail	0.2

Hiker Trail ONLY



\sim	Timber Beast Trail	0.4







0.7

0.3

5.4

0.3

0.2

0.4

0.4

0.4

0.3

North Caddywhomper Way

Wigwag

Shoofly

Railyard

Rise and Shine

Freeride /all-mountain riders

Look to gravity and advanced TTFs for advanced-level fun.

Crazy Train

Greenhorn

Rinse and Repeat

Drip-Torch

Scope out signs and trail features

Make a plan for each trail section or feature you want to use.

Accept your skill level and ride within your ability.

Respect other riders and be safe on the trail.

Tell someone where you plan to ride and when you expect to be back.